

ERZ-LNA-0050-1800-18-4



#### Main Features:

- Frequency Range: 0.5 to 18 GHz.
- Noise Figure: 3 dB, Gain 18 dB.
- RF connectors (I/O): SMA Female
- DC voltage through out RF connector
- Several mounting options
- Painted coating on aluminum housing
- Hi-reliability and dedicated screening/ environmental tests available under request

#### ERZ-LNA-0050-1800-18-4

The ERZ-LNA-0050-1800-18-4 is a Low Noise Amplifier providing a gain of 18 dB with a noise figure below 4 dB. The compact size and modularity makes it ideal for a wide range of applications.

### Typical applications:

- Industrial / Laboratory
- Satcom / Telecom
- Space / Aerospace / Military

#### **Performance**

Parameter	Value			Units
	Min	Тур	Max	
Frequency	0.5	-	18	GHz
Output Power (P1dB)	18	20	22	dBm
Small Signal Gain	16	18	20	dB
Gain Flatness	-	±1.5	-	dB
Noise Figure	2.0	3.0	4.5	dB
VSWR input	1.0:1	1.5:1	2.0:1	-
VSWR output	1.0:1	1.5:1	2.0:1	-
DC Voltage	12	15	18	V
Power Consumption	-	1.5	-	W
RF Connectors	SMA Female			-

Specifications at a case temperature of 25°C at 12  $\mbox{\ensuremath{\text{V}}}$ 



ERZ-LNA-0050-1800-18-4

### **Small Signal Gain**

Figure 1 shows small signal gain measurement as a function of frequency at, room temperature (+25°C).

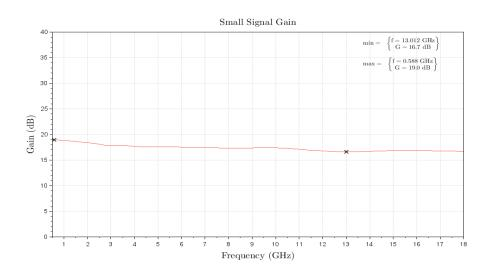


Figure 1: ERZ-LNA-0050-1800-18-4 Small Signal Gain

### Gain flatness over frequency and temperature

Figure 2 shows The next figure shows small signal gain flatness over frequency and temperature at -40 °C, 25 °C and 85 °C.

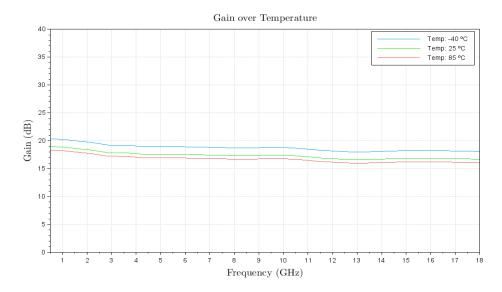


Figure 2: ERZ-LNA-0050-1800-18-4 Gain flatness over temperature



ERZ-LNA-0050-1800-18-4

### **Output Power (P1dB)**

Figure 3 shows output power measurement at 1 dB compression as a function of frequency at room temperature (25°C).

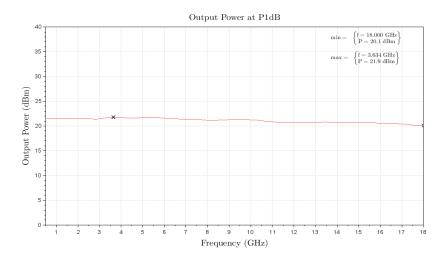


Figure 3: ERZ-LNA-0050-1800-18-4 P1dB

### Noise Figure

Figure 4 shows the noise figure measurement as a function of frequency at room temperature (25°C).

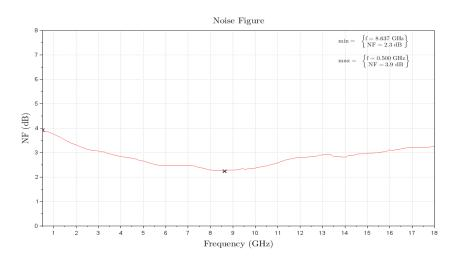


Figure 4: ERZ-LNA-0050-1800-18-4 NF



ERZ-LNA-0050-1800-18-4

### Input and Output Matching

Figure 5 show input (S11) and output (S22) VSWR as a function of frequency at room temperature (25°C).

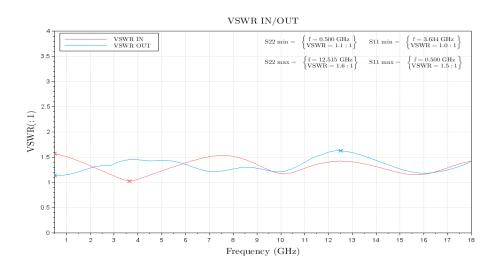


Figure 5: ERZ-LNA-0050-1800-18-4 Input /Output Matching



ERZ-LNA-0050-1800-18-4

### **Absolute Maximum Ratings**

Condition	Value	
DC Voltage	+18 VDC	
Maximum Input Power (CW)	20 dBm	
Operation temperature (at case)	-45 to 85 °C	
Storage temperature	-55 to 125 °C	

- Stress above these ratings may cause permanent damage to the device.
- It is final user responsibility to maintain the amplifier within the specified ranges.

#### Measurements Conditions

All measurements provided in this report were performed at the following conditions:

Condition	Value	
Temperature (DUT ON)	25 °C ± 1°C	
Humidity	44% ± 10%	
DUT Warm up time	30 min	
DUT minimum operation time	24 hours	
Test equipment warm up time	2 hours	
Additional temperature cycles in climatic chamber (DUT OFF)	-40°C to 85°C	

## **Environmental Specifications (By Design)**

Operating Temperature: -45 to +85 °C (MIL-STD-810F, method 520.2) Storage Temperature: -55 to 125 °C (MIL-STD-810F, method 520.2) Vibration: 8g rms (MIL-STD-810F, method 514.5) Shock: 20g,11ms,saw-tooth (MIL-STD-810F, method 516.5) Acceleration: 15g (MIL-STD-810F, method 513.5)

### **RoHS & REACH Compliance**

This part is compliant with EU 2011/65/UE RoHS (Restrictions on the Use of Certain Hazardous Substances in Electrical and Electronic Equipment) and REACH (Registration, Evaluation, Authorization and restriction of Chemical substances) directives.

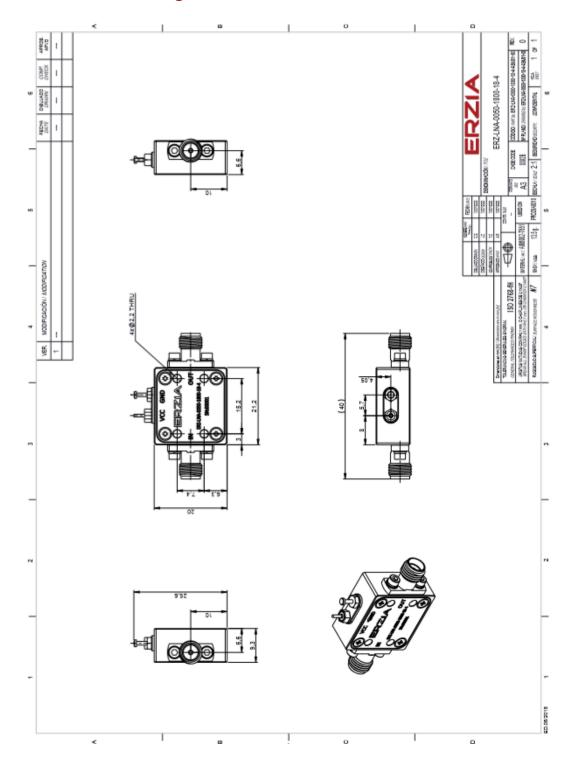






ERZ-LNA-0050-1800-18-4

## Mechanics and Housing





ERZ-LNA-0050-1800-18-4

### **Documentation and Test Reports**

All modules are at least delivered with: Electrical Test Report, Certificate of Conformance, Certificate of Acceptance and Origin. Optionally, units can be environmentally tested (temperature, vibration...).

### Option (HS): Heat Sink

A heat sink (HS) can be provided to allow the operation of Power Amplifiers. Please note that most power amplifiers need heat sink or appropriate heat dissipation strategy.

### Space / Military Usage

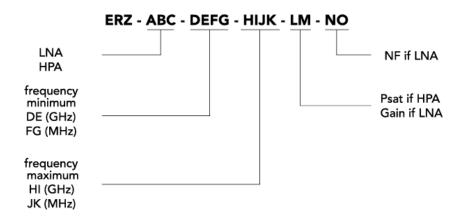
Most of ERZIA's products are based on rad-hard technologies and can be manufactured and integrated according to MIL / ECSS or specific hi-rel standard-screening for space, aeronautics, military or specific hi-reliability usage.

#### **Customization and Extended Performances**

ERZIA can fully design or adapt one of the existing RF amplifiers designs according to your specifications. Please contact us for additional information.

#### Model Number Codification

#### MODEL NUMBER





20200821\_rev0.0

 $Copyright @\ 2019\ ERZIA\ Technologies.\ All\ rights\ reserved.\ This\ information\ is\ commercial\ and\ indicative,\ subject\ to\ change\ without\ notice$