

## Low Noise Amplifier ERZ-LNA-0000-2500-14-2.5



## ERZ-LNA-0000-2500-14-2.5

The ERZ-LNA-0000-2500-14-2.5 is a Low Noise Amplifier providing a gain of 14 dB with a noise figure of 2.5 dB. The compact size and modularity makes it ideal for a wide range of applications.

#### Main Features:

- Frequency Range: DC to 25 GHz.
- Typical values: Gain 14 dB, NF 2.5 dB
- RF connectors (I/O): SMA Female
- Solder filtered pins for DC connection
- Several mounting options
- Gold platted compact aluminum housing
- Hi-reliability and dedicated screening/ environmental tests available under request

## Typical applications:

- Industrial / Laboratory
- Satcom / Telecom
- Space / Aerospace / Military

P	er	to	rn	าล	nce	)

Parameter	Value			Units
	Min	Тур	Max	
Frequency	0	-	25	GHz
Output Power (P1dB)	8	13	16	dBm
Small Signal Gain	12	14	5	dB
Gain Flatness	-	±0.5	-	dB
Noise Figure	1.5	2.5	6	dB
VSWR input	-	1.5:1	2.0:1	-
VSWR output	-	1.5:1	2.2:1	-
DC Voltage	9	12	15	V
Power Consumption	-	0.6	-	W
RF Connectors	SMA Female IN/OUT			-

Specifications at a case temperature of 25°C



## Output Power at 1 dB Compression

Figure 1 shows output power at 1dB compression measurement as a function of frequency at room temperature (25°C).

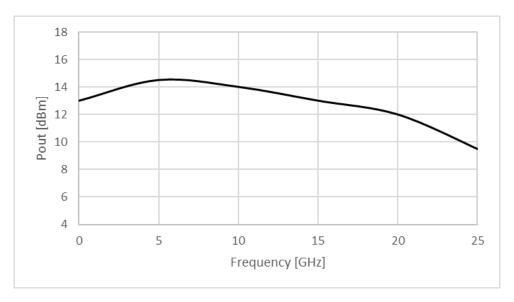


Figure 1: ERZ-LNA-0000-2500-14-2.5 P1dB

## Small Signal Gain

Figure 2 shows the small signal gain measurement as a function of frequency at room temperature (25°C).

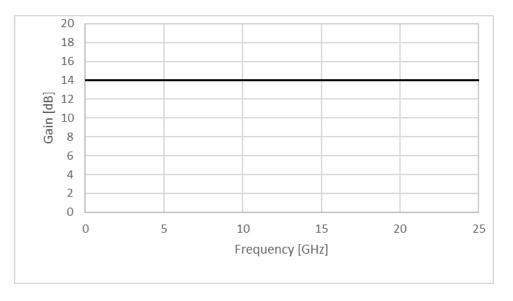


Figure 2: ERZ-LNA-0000-2500-14-2.5 Small Signal Gain

Tel: +34 942 29 13 42

sales@erzia.com



Low Noise Amplifier ERZ-LNA-0000-2500-14-2.5

## Noise Figure

Figure 3 shows the noise figure measurement as a function of frequency at room temperature (25°C).

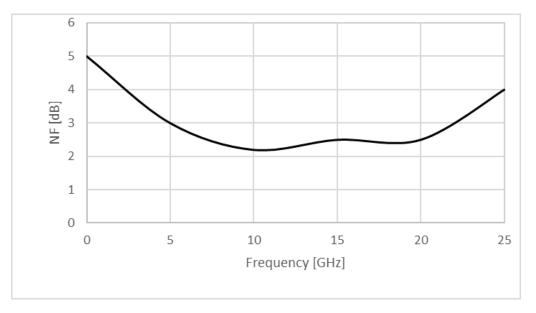


Figure 3: ERZ-LNA-0000-2500-14-2.5 Noise Figure

sales@erzia.com





ERZ-LNA-0000-2500-14-2.5

## Absolute Maximum Ratings

Condition	Value
DC Voltage	+15 VDC
Maximum Input Power (CW)	23 dBm
Operation temperature (at case)	-45 to 85 °C
Storage temperature	-55 to 125 °C

- Stress above these ratings may cause permanent damage to the device.
- It is final user responsibility to maintain the amplifier within the specified ranges.

## **Measurements Conditions**

All measurements provided in this report were performed at the following conditions:

Condition	Value	
Temperature (DUT ON)	25 °C ± 1°C	
Humidity	44% ± 10%	
DUT Warm up time	30 min	
DUT minimum operation time	24 hours	
Test equipment warm up time	2 hours	
Additional temperature cycles in climatic chamber (DUT OFF)	-40°C to 85°C	

## **Environmental Specifications (By Design)**

Operating Temperature:	-45 to +85 °C	(MIL-STD-810F, method 520.2)
Storage Temperature:	-55 to 125 °C	(MIL-STD-810F, method 520.2)
Vibration:	8g rms	(MIL-STD-810F, method 514.5)
Shock:	20g,11ms,saw-tooth	(MIL-STD-810F, method 516.5)
Acceleration:	15g	(MIL-STD-810F, method 513.5)

## **RoHS & REACH Compliance**

This part is compliant with EU 2011/65/UE RoHS (Restrictions on the Use of Certain Hazardous Substances in Electrical and Electronic Equipment) and REACH (Registration, Evaluation, Authorization and restriction of Chemical substances) directives.



Tel: +34 942 29 13 42

sales@erzia.com

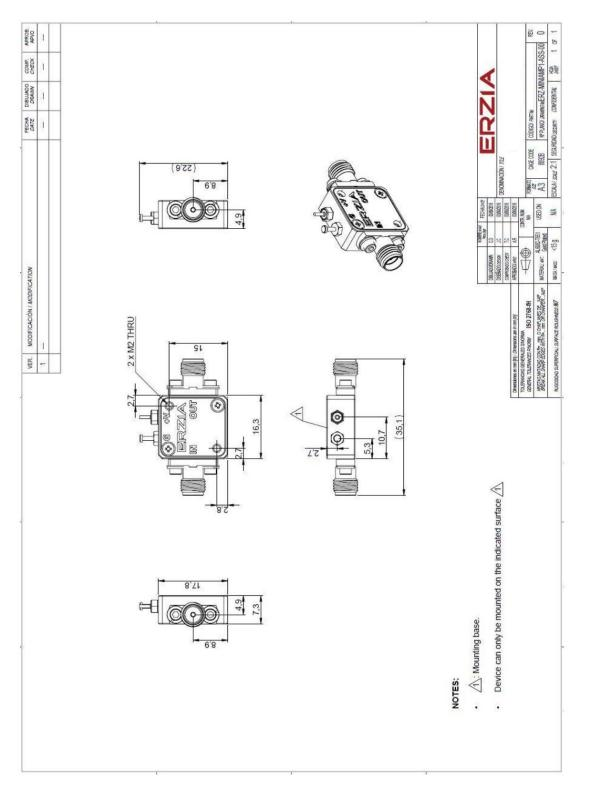
www.erzia.com



## Low Noise Amplifier

ERZ-LNA-0000-2500-14-2.5

## Mechanics and Housing



Tel: +34 942 29 13 42

sales@erzia.com



## Low Noise Amplifier

ERZ-LNA-0000-2500-14-2.5

### **Documentation and Test Reports**

All modules are at least delivered with: Electrical Test Report, Certificate of Conformance, Certificate of Acceptance and Origin. Optionally, units can be environmentally tested (temperature, vibration...).

## **Option (HS): Heat Sink**

A heat sink (HS) can be provided to allow the operation of Power Amplifiers. Please note that most power amplifiers need heat sink or appropriate heat dissipation strategy.

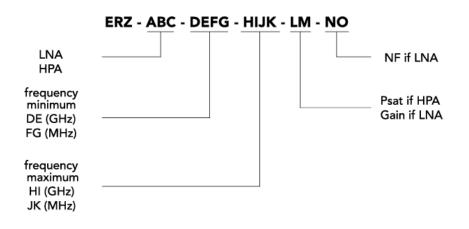
## Space / Military Usage

Most of ERZIA's products are based on rad-hard technologies and can be manufactured and integrated according to MIL / ECSS or specific hi-rel standard-screening for space, aeronautics, military or specific hi-reliability usage.

## **Customization and Extended Performances**

ERZIA can fully design or adapt one of the existing RF amplifiers designs according to your specifications. Please contact us for additional information.

## Model Number Codification



#### MODEL NUMBER

Tel: +34 942 29 13 42

sales@erzia.com

www.erzia.com

# ERZIA

20240312\_rev1.0

Copyright © 2024 ERZIA Technologies. All rights reserved. This information is commercial and indicative, subject to change without notice

Tel: +34 942 29 13 42

sales@erzia.com

www.erzia.com