

ERZ-HPA-2400-5000-28



### ERZ-HPA-2400-5000-28

The ERZ-HPA-2400-5000-28 is a High-Power Amplifier providing an output power of 30 dBm and a gain of 30 dB. The compact size and modularity makes it ideal for a wide range of applications.

### Main Features:

- Frequency Range: 20 to 50 GHz.
- Typical values: Pout 30 dBm, Gain 30 dB
- RF connectors (I/O): 2.92 mm Female
- Solder filtered pins for DC connection
- Several mounting options
- Gold platted compact aluminum housing
- Hi-reliability and dedicated screening/ environmental tests available under request

## Typical applications:

- Industrial / Laboratory
- Satcom / Telecom
- Space / Aerospace / Military

### Performance

Parameter	Value			Units
	Min	Тур	Max	
Frequency	20	-	50	GHz
Output Power (PSat)	20	30	34	dBm
Small Signal Gain	25	30	38	dB
Gain Flatness	1	±5	1	dB
Noise Figure	1	-	1	dB
VSWR input	1.1:1	1.6:1	2.1:1	-
VSWR output	1.1:1	1.8:1	2.5:1	-
DC Voltage	8	12	15	V
Power Consumption	-	14	-	W
Connectors	2.4 mm Female IN/OUT			-

Specifications at case temperature of 25°C



ERZ-HPA-2400-5000-28

## **Output Power**

Figure 1 shows saturated output power measurement as a function of frequency at room temperature (25°C).

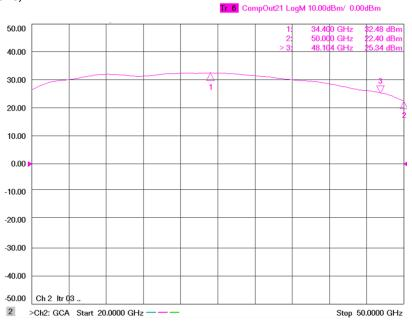


Figure 1: ERZ-HPA-2400-5000-28 Psat

## **Small Signal Gain**

Figure 2 shows small signal gain measurement as a function of frequency at room temperature (25°C).

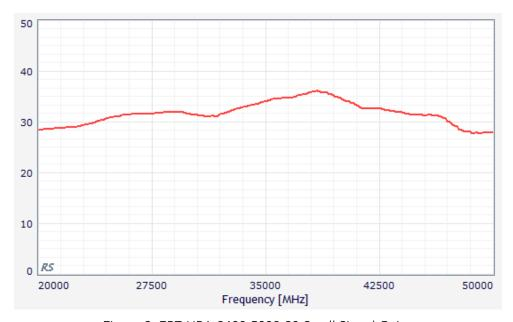


Figure 2: ERZ-HPA-2400-5000-28 Small Signal Gain



ERZ-HPA-2400-5000-28

## Input and Output Matching

Figure 3 and 4 shows input and output VSWR as a function of frequency at room temperature (25°C).

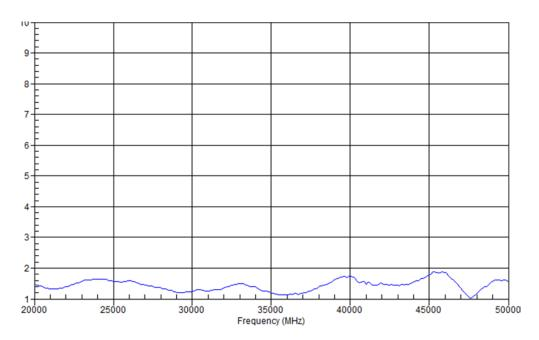


Figure 3: ERZ-HPA-2400-5000-28 Input VSWR

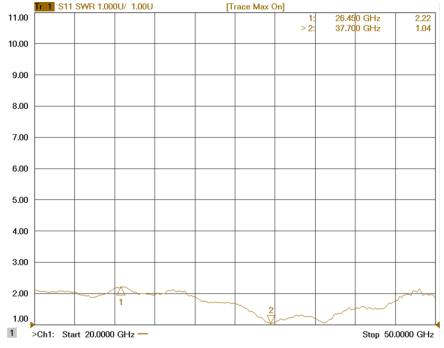


Figure 4: ERZ-HPA-2400-5000-28 Output VSWR



ERZ-HPA-2400-5000-28

### **Absolute Maximum Ratings**

Condition	Value	
DC Voltage	+15 VDC	
Maximum Input Power (CW)	+15 dBm	
Operation temperature (at case)	-40 to 85°C	
Storage temperature	-55 to 125°C	

- Stress above these ratings may cause permanent damage to the device.
- It is final user responsibility to maintain the amplifier within the specified ranges.

#### Measurements Conditions

All measurements provided in this report were performed at the following conditions:

Condition	Value	
Temperature (DUT ON)	25°C ± 1°C	
Humidity	44% ± 10%	
DUT Warm up time	30 min	
DUT minimum operation time	24 hours	
Test equipment warm up time	2 hours	
Additional temperature cycles in climatic chamber (DUT OFF)	-40°C to 85°C	

## **Environmental Specifications (By Design)**

Operating Temperature: -45 to +85 °C (MIL-STD-810F, method 520.2) Storage Temperature: -55 to 125 °C (MIL-STD-810F, method 520.2) Vibration: 8g rms (MIL-STD-810F, method 514.5) Shock: 20g,11ms,saw-tooth (MIL-STD-810F, method 516.5) Acceleration: 15g (MIL-STD-810F, method 513.5)

## **RoHS & REACH Compliance**

This part is compliant with EU 2011/65/UE RoHS (Restrictions on the Use of Certain Hazardous Substances in Electrical and Electronic Equipment) and REACH (Registration, Evaluation, Authorization and restriction of Chemical substances) directives.

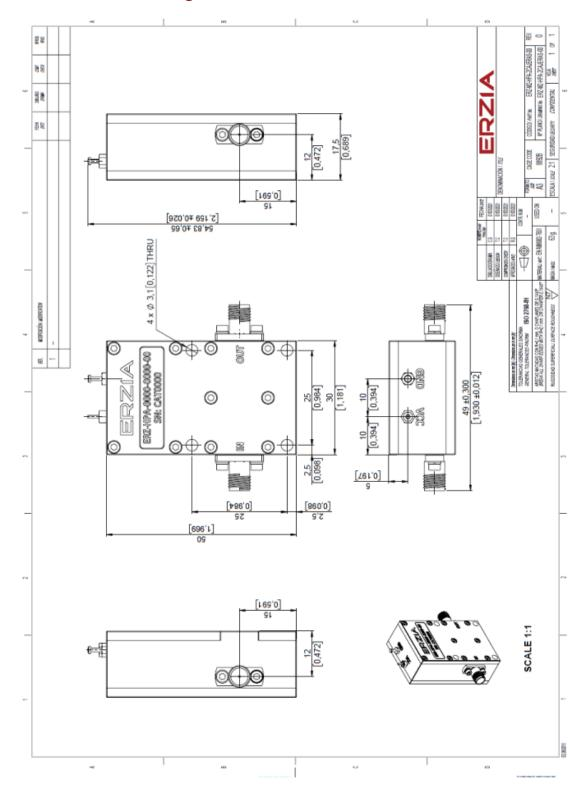






ERZ-HPA-2400-5000-28

## Mechanics and Housing





ERZ-HPA-2400-5000-28

### **Documentation and Test Reports**

All modules are at least delivered with: Electrical Test Report, Certificate of Conformance, Certificate of Acceptance and Origin. Optionally, units can be environmentally tested (temperature, vibration...).

### Option (HS): Heat Sink

A heat sink (HS) can be provided to allow the operation of Power Amplifiers. Please note that most power amplifiers need heat sink or appropriate heat dissipation strategy.

### Space / Military Usage

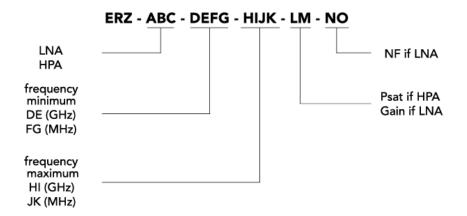
Most of ERZIA's products are based on rad-hard technologies and can be manufactured and integrated according to MIL / ECSS or specific hi-rel standard-screening for space, aeronautics, military or specific hi-reliability usage.

### **Customization and Extended Performances**

ERZIA can fully design or adapt one of the existing RF amplifiers designs according to your specifications. Please contact us for additional information.

### Model Number Codification

#### MODEL NUMBER





20221019\_rev1.1

Copyright © 2022 ERZIA Technologies S.L. All rights reserved. This information is commercial and indicative, subject to change without notice