ERZIA DATASHEET

SP3T Switch ERZ-SW3-0001-3800-2



ERZ-SW1-0001-2000-1.5

The ERZ-SW1-0001-2000-1.5 is a wideband SPST switch with low insertion losses and high isolation. The compact size and modularity makes it ideal for a wide range of applications.

Main Features:

- Frequency Range: 0.01 to 38 GHz.
- Typical values: I.L: 2 dB, Isolation 35 dB
- RF connectors (I/O): 2.92 mm Female
- Solder filtered pins for DC connection
- Solid State reflective switch
- Gold platted compact aluminum housing
- Hi-reliability and dedicated screening/ environmental tests available under request

Typical applications:

- Industrial / Laboratory
- Satcom / Telecom
- Space / Aerospace / Military

Parameter	Value		Units	
	Min	Тур	Max	
Frequency	0.01	-	38	GHz
Insertion Loss	-	2	-	dB
Isolation	25	35	-	dB
Switching Time	-	50	-	ns
Input P1dB	-	20	-	dBm
VSWR input	-	1.5:1	2.2:1	-
VSWR output	-	1.5:1	2.2:1	-
DC Voltage	8	12	15	VDC
Control Voltage (TTL)	0		5	VDC
RF Connectors	2.92 mm Female IN/OUT		-	

Performance

Specifications at a case temperature of 25°C unless otherwise indicated

sales@erzia.com



Absolute Maximum Ratings

Condition	Value
DC Voltage	15 V
Maximum Input Power (CW)	23 dBm
Operation temperature (at case)	-45 to 85 °C
Storage temperature	-55 to 125 °C

- Stress above these ratings may cause permanent damage to the device.
- It is final user responsibility to maintain the amplifier within the specified ranges.

Environmental Specifications (By Design)

Operating Temperature:	-45 to +85 °C	(MIL-STD-810F, method 520.2)
Storage Temperature:	-55 to 125 °C	(MIL-STD-810F, method 520.2)
Vibration:	8g rms	(MIL-STD-810F, method 514.5)
Shock:	20g,11ms,saw-tooth	(MIL-STD-810F, method 516.5)
Acceleration:	15g	(MIL-STD-810F, method 513.5)

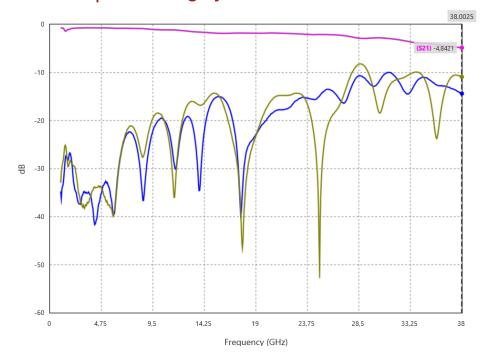
RoHS & REACH Compliance

This part is compliant with EU 2011/65/UE RoHS (Restrictions on the Use of Certain Hazardous Substances in Electrical and Electronic Equipment) and REACH (Registration, Evaluation, Authorization and restriction of Chemical substances) directives.



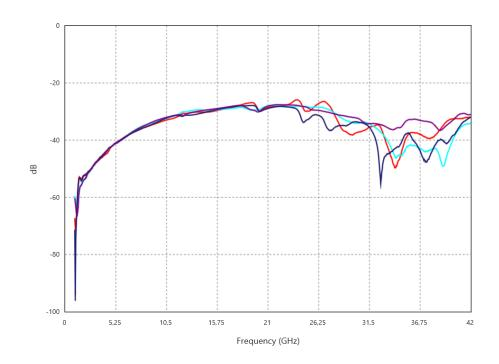
sales@erzia.com





S-Parameters: S21 (pink), S11 (grey) , S22 (blue)

Isolation between not connected ports



Tel:+34942291342

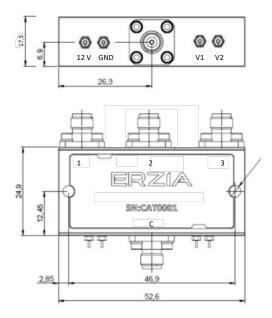
sales@erzia.com

www.erzia.com



SP3T Switch ERZ-SW3-0001-3800-2

Mechanics and Control Table



Control Input		Signal State
V1	V2	COMMON to X
Low	Low	All OFF
Low	High	PATH 1 ON
High	Low	PATH 2 ON
High	High	PATH 3 ON

Tel: +34942291342

sales@erzia.com

www.erzia.com



SPST Switch ERZ-SW1-0001-2000-1.5

Documentation and Test Reports

All modules are at least delivered with: Electrical Test Report, Certificate of Conformance, Certificate of Acceptance and Origin. Optionally, units can be environmentally tested (temperature, vibration...).

Option (HS): Heat Sink

A heat sink (HS) can be provided to allow the operation of Power Amplifiers. Please note that most power amplifiers need heat sink or appropriate heat dissipation strategy.

Space / Military Usage

Most of ERZIA's products are based on rad-hard technologies and can be manufactured and integrated according to MIL / ECSS or specific hi-rel standard-screening for space, aeronautics, military or specific hi-reliability usage.

Customization and Extended Performances

ERZIA can fully design or adapt one of the existing RF amplifiers designs according to your specifications. Please contact us for additional information.

sales@erzia.com



20230922_rev1.0

Copyright @ 2023 ERZIA Technologies S.L. All rights reserved. This information is commercial and indicative, subject to change without notice

Tel: +34 942 29 13 42

sales@erzia.com

www.erzia.com